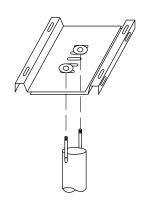
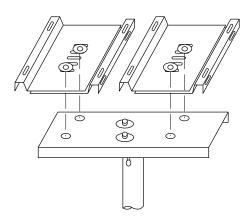
PROJECT	SHEET NUMBER	

## NOTE:

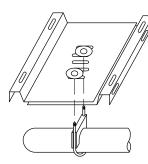
- Opposite orientation with wedge on traffic approach side of post is allowable but not preferred.
- 2. Support frame and foundation are proprietary products commercially available.



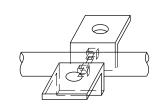




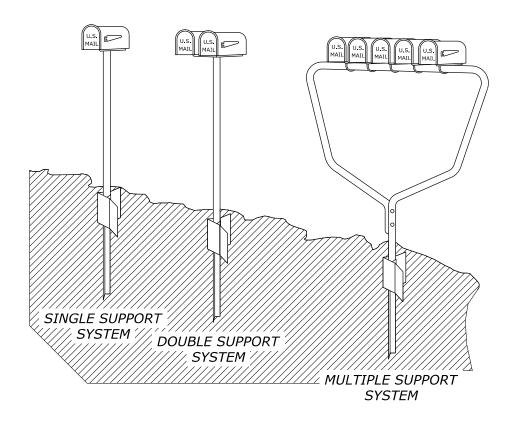
DOUBLE MAILBOX MOUNT



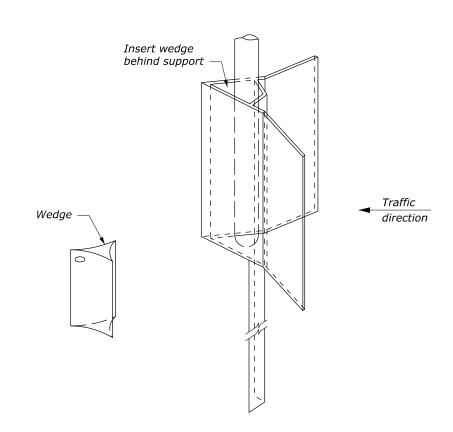
MULTIPLE MAILBOX MOUNT



BRACKET MOUNT ALTERNATIVE



MAILBOX SUPPORT SYSTEM



SUPPORT FRAME

U.S. DEPARTMENT OF TRANSPORTATION FEDERAL HIGHWAY ADMINISTRATION OFFICE OF FEDERAL LANDS HIGHWAY

WFLHD DETAIL

## MAILBOX ASSEMBLY SERIES C

NO SCALE

DETAIL APPROVED FOR USE 11/2014 REVISED: